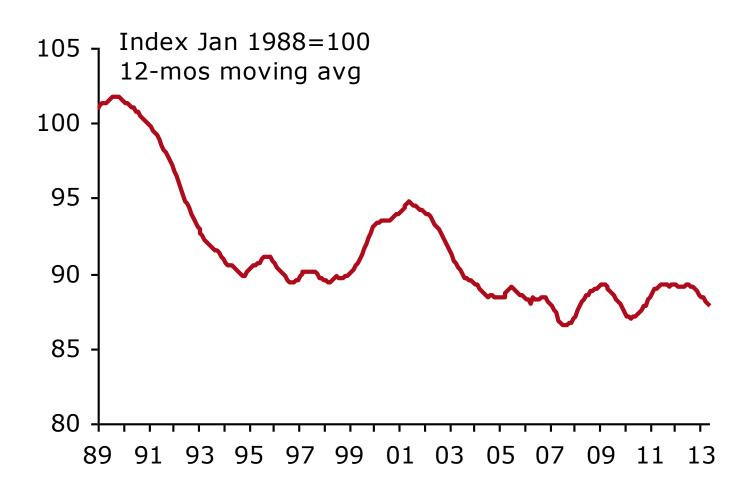
Mismatch in the Canadian Labour Market

Benjamin Tal

June 2013



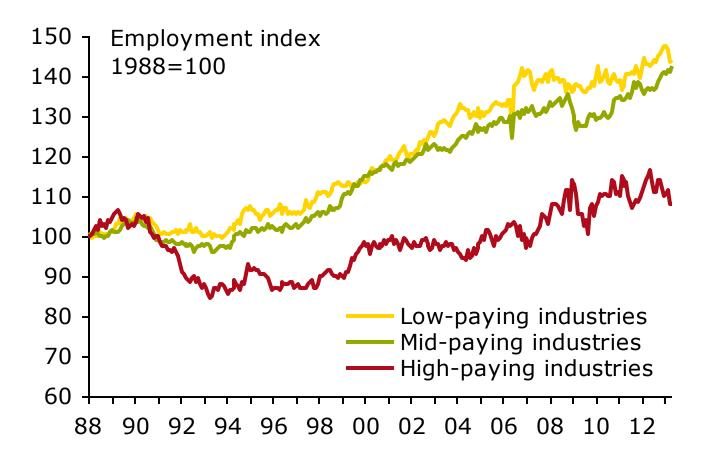
CIBC Employment Quality Index

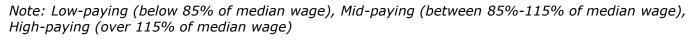




Source: CIBC calculations based on Statistics Canada's tabulations.

Slow Growth in Number of Full-Time High-Paying Jobs



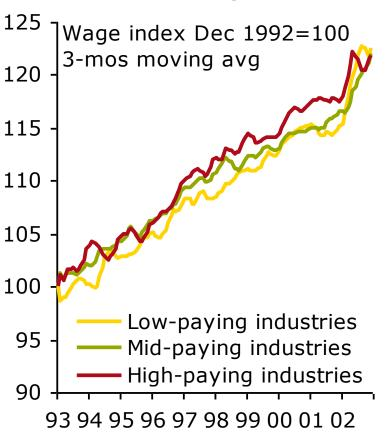




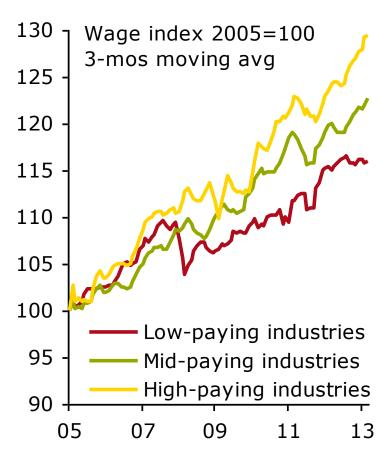
Source: CIBC calculations based on Statistics Canada's tabulations.

Wage Gains

Not Much Difference During the 1990s Jobless Recovery and the Early 2000



High-paying Industries Led the Way in Recent Years

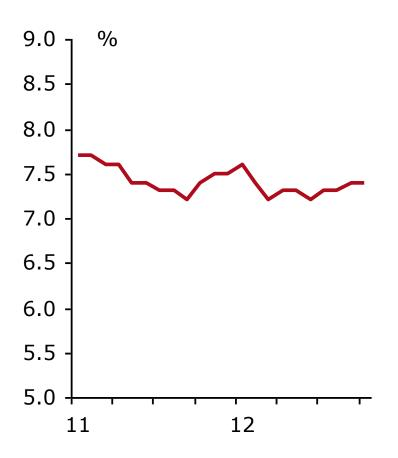




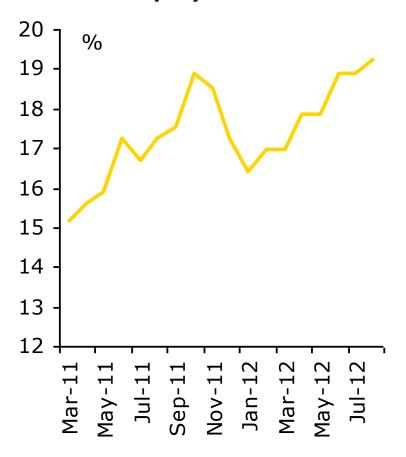
Source: CIBC calculations based on Statistics Canada's tabulations.

Stable Unemployment Masks Rising Vacancies

Unemployment Rate



Vacancies to Unemployment Ratio

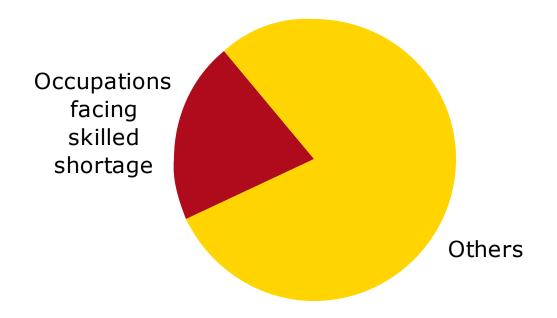




Source: Statistics Canada, CIBC

Skill Shortage

Distribution of Employment (2012)

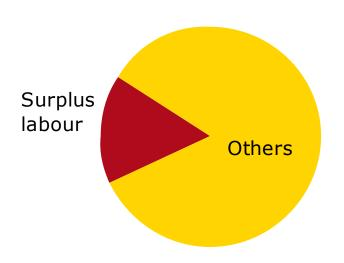




Source: Statistics Canada, CIBC calculations

Surplus Labour

Total Unemployment



Unemployment Rate

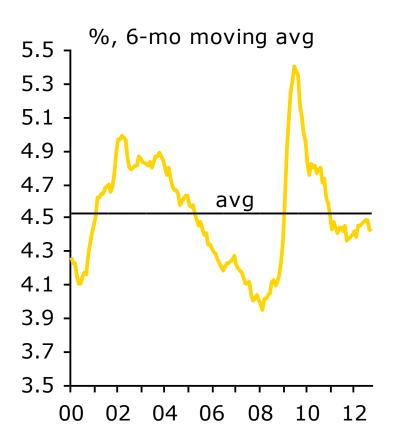




Source: Statistics Canada, CIBC

The Inflow Rate (L); Long-Term Unemployment (R)

Unemployed 1-13 Weeks as a share of Labour Force



Unemployed 27 Weeks+ as a share of Labour Force





Source: Statistics Canada, CIBC

THANK YOU

